# **Contrastive Adapters for Foundation Model Group Robustness**

Michael Zhang and Christopher Ré Department of Computer Science Stanford University {mzhang, chrismre}@cs.stanford.edu

## Abstract

While large pretrained foundation models (FMs) have shown remarkable zero-shot classification robustness to dataset-level distribution shifts, their robustness to subpopulation or group shifts is relatively underexplored. We study this problem, and find that foundation models such as CLIP may not be robust to various group shifts. Across 9 robustness benchmarks, zero-shot classification with their embeddings results in gaps of up to 80.7 percentage points (pp) between average and worst-group accuracy. Unfortunately, existing methods to improve robustness require retraining, which can be prohibitively expensive on large foundation models. We also find that efficient ways to improve model inference (e.g., via adapters, lightweight networks that transform FM embeddings) do not consistently improve and can sometimes hurt group robustness compared to zero-shot. We therefore develop an adapter training strategy to effectively and efficiently improve FM group robustness. Our motivating observation is that while poor robustness results from groups in the same class being embedded far apart in the foundation model "embedding space," standard adapter training may not actually bring these points closer together. We thus propose contrastive adapting, which contrastively trains adapters to bring sample embeddings close to both their ground-truth class embeddings and same-class *sample* embeddings. Across the 9 robustness benchmarks, contrastive adapting consistently improves group robustness, raising worst-group accuracy by 8.5 to 56.0 pp over zero-shot. Our approach is also efficient, doing so without any FM finetuning and only a fixed set of FM embeddings. On popular benchmarks such as Waterbirds and CelebA, this leads to worst-group accuracy comparable to state-of-the-art methods, while only training  $\leq 1\%$  of the model parameters.

## 1 Introduction

Foundation models (FMs)—large pretrained models trained on massive datasets—offer an exciting new paradigm for deep learning. Recent works have shown that without any finetuning, foundation models can generalize well to various datasets [11, 36, 59, 69] and exhibit impressive robustness to certain distribution shifts [42, 76]. Under this zero-shot paradigm, practitioners can avoid training task-specific models, and instead use FM embeddings for efficient and effective inference.

However, an underexplored question is how robust this zero-shot inference is to "group shifts," distribution shifts between subpopulations or meaningful groups in data. Prior works have established that *group robustness—i.e.* performing well on all groups—is a fundamental and real-world challenge for modern deep learning [5, 12, 40, 51, 55, 66, 71]. Yet most prior foundation model evaluations focus on overall or average performance [42, 59, 76]; few works consider FM accuracy across groups.

In this work, we thus study foundation model group robustness. We motivate this problem by first showing that foundation models can have poor zero-shot group robustness. Evaluating 11 foundation

36th Conference on Neural Information Processing Systems (NeurIPS 2022).

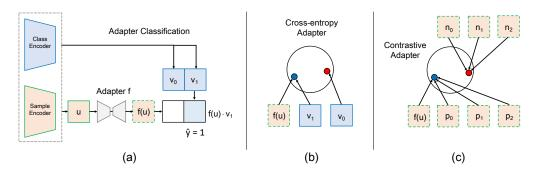


Figure 1: (a) Adapter classification with FM embeddings. Adapters learn transformations to align sample embeddings to ground-truth class embeddings. (b) Cross-entropy loss encourages alignment between class embeddings [22]. (c) Contrastive adapting adds alignment between sample embeddings.

models across 9 robustness benchmarks, we find they achieve up to an 80.7 percentage point (pp) gap between average and worst group accuracy, only classifying 6.0% of worst-group samples correctly.

We therefore aim to improve FM group robustness. This poses several challenges and open questions. First, while improving group robustness in machine learning is well-studied, existing robustness methods require retraining one (and often more than one) entire models [1, 16, 39, 47, 51, 65, 71, 72, 79]. This can be prohibitively expensive for foundation models due to their size and scale, raising the question of whether we can make these models more robust without any retraining or finetuning. Second, for zero-shot classification, many practitioners may also only access foundation model outputs or embeddings (*e.g.*, via APIs<sup>1</sup>). To improve robustness, ideal solutions should only require pretrained FM embeddings. However, these same embeddings lead to poor zero-shot robustness, raising the question of if they even encode the information needed to classify all groups correctly.

Motivated by these challenges and questions, we study effective *and* efficient solutions for better FM group robustness. As a baseline, we first find that while efficient methods to improve FM inference—such as training linear probes [42, 59] and adapters [22, 33] on top of FM embeddings—can improve group robustness over zero-shot (reducing the gap by up to 50.2 pp on representative benchmarks), they fail to do so consistently, and can *hurt* robustness. They reduce worst-group accuracy by up to 37.9 pp, and increase the accuracy gap by up to 74.9 pp. To reason about this inconsistency, we note that poor zero-shot robustness results when FMs embed same-class samples in different groups "far apart" in embedding space. While adapter training achieves higher robustness than linear probing, we find settings where it still fails to close this distance, *e.g.*, if training data is group-imbalanced.

To then handle these scenarios and consistently improve group robustness over zero-shot, we propose *contrastive adapting*, a simple adapter training method that places greater emphasis on bringing these initially "far apart" points together. For each task, we first use foundation models to compute embeddings for each training sample and class. We then train adapters—small bottleneck MLPs—on these embeddings. Like prior work [22], these adapters take sample embeddings as inputs, and output transformed embeddings with greater cosine similarity to their ground-truth class embeddings. However, the key difference is that contrastive adapting also applies a supervised contrastive loss over other *sample* embeddings. Specifically, we provide a way to "pull together" far apart sample embeddings in the same class, and "push apart" nearby sample embeddings in different classes.

In our experiments, we validate that contrastive adapting effectively and efficiently improves FM group robustness. First, across all 9 robustness benchmarks, we find contrastive adapting consistently improves worst-group accuracy over zero-shot (by 8.5 to 56.0 pp), using no training group labels and only training MLPs with 0.1% to 0.3% of the original FM parameters. Then, on a representative set of benchmarks with various group shifts and training data group sizes, we find contrastive adapting can substantially outperform prior adapter training strategies, and outperforms other approaches that only use fixed FM embeddings (achieving up to 12.4 pp higher worst-group accuracy than the next best method on average). Finally, beyond just improving FM robustness, we find contrastive adapting also achieves effective and efficient group robust classification in general. We achieve near state-of-the-art (SoTA) or SoTA worst-group accuracy on popular robustness benchmarks with only 1.0% of the trainable parameters (*e.g.*, improving 0.2 pp over the prior SoTA [52] on CelebA [48]).

<sup>&</sup>lt;sup>1</sup>https://beta.openai.com/docs/introduction., https://studio.ai21.com/docs/, https://docs.cohere.ai/

In summary, we find that while FM zero-shot classification may not be group-robust, we can significantly improve robustness without any finetuning. This suggests the information to classify groups is frequently in their pretrained embeddings; we may just need proper methods to extract it.

# 2 Related Work

Our work builds on (i) methods to improve group robustness, and (ii) methods to improve foundation model inference without accessing or finetuning their original weights. We briefly describe these works here, and include an expanded discussion in Appendix D.

**Improving group robustness.** Many works aim to improve group robustness. If training group labels are known, prior methods often balance group sizes during training, via sample balancing [17, 28, 34, 39], importance weighting [13, 68], or robust optimization [2, 65]. We do not assume training group labels. With these assumptions, a common approach first trains a model with empirical risk minimization (ERM), before using this model's predictions to infer groups. Methods then train a second robust model with sample balancing [47, 51] or robust optimization [16, 52, 71] using inferred group labels, or representation learning to learn similar representations for groups in the same class [79]. While effective at improving group robustness, these solutions require training one (and often more than one) models. This can make applying them to foundation models prohibitively expensive.

**Improving foundation model inference efficiently.** Other prior works improve foundation model downstream performance, without having to finetune or update original model weights. *Prompt tuning* optimizes the inputs of a FM while keeping the original model weights frozen. Optimizing either text [43, 45, 83, 84] or image [3, 77] inputs can improve a frozen foundation model's downstream task accuracy. However, doing so can require multiple passes through the foundation model, which may become expensive in certain situations (*e.g.*, interacting with the model via a commercial API). Another paradigm adds small trainable parameters to the original model, either within its layers or on top of its embeddings. These include linear probes (linear classifiers) [59] and adapters (small bottleneck MLPs) [33, 57, 58, 60]. Recently, Kumar et al. [42], Wortsman et al. [76] propose methods with linear probes to improve robustness after finetuning to out-of-distribution (OOD) shifts [30, 32, 62, 74]. Gao et al. [22] train adapters on pretrained embeddings to improve average downstream accuracy. We focus on *group shifts* within a dataset. We also show standard adapter training can hurt group robustness, and propose alternatives to consistently improve group robustness.

# 3 Problem

In Section 3.1, we first describe the group robustness problem setting. In Section 3.2, we illustrate this problem with foundation models. We show that zero-shot classification with foundation models, and existing baseline approaches to improve downstream inference, can result in poor group robustness.

#### 3.1 Preliminaries: group robustness and task setup

We emphasize robustness to distribution shifts between groups in this work. For setup, we follow prior works [40, 47, 65, 71] that alternatively describe the phenomenon as *hidden stratification* [71] or subpopulation shift [40]. For some task, we have N samples  $\{(x_i, y_i, g_i)\}_{i=1}^N$ , with sample features or inputs  $x_i \in \mathcal{X}$ , class labels  $y_i \in \mathcal{Y}$ , and group labels  $g_i \in \mathcal{G}$ . Let  $C = |\mathcal{Y}|$  be the number of classes. We use  $g_i$  to indicate the group that each sample belongs in, but do not observe group labels during training. Distribution shifts may occur between samples in different groups but the same class.

Every sample  $(x_i, y_i, g_i)$  is drawn from some unknown joint distribution P. Let  $P_g$  be the specific distribution conditioned on g for any  $g \in \mathcal{G}$ . For classification loss  $\ell : \mathcal{Y} \times \mathcal{Y} \mapsto \mathbb{R}$  and classifier  $f_{\theta} : \mathcal{X} \mapsto \mathcal{Y}$ , we want  $f_{\theta}$  to be accurate, *i.e.* achieving low average error:

$$\mathcal{L}_{\text{avg}}(f_{\theta}) := \mathbb{E}_{(x,y,g)\sim P}[\ell(f_{\theta}(x), y)] \tag{1}$$

and group robust, i.e., achieving a small gap between its average error and its worst-group error:

$$\mathcal{L}_{wg}(f_{\theta}) := \max_{q \in \mathcal{G}} \mathbb{E}_{(x,y,g) \sim P_g}[\ell(f_{\theta}(x), y)]$$
(2)

Different from domain generalization or OOD evaluation settings [31, 32, 44, 64, 82], we observe each data group in training, validation, and test splits. However, standard training via empirical risk minimization (ERM) can still lead to poor test set group robustness because training groups may be imbalanced [65, 71, 79]. Here, foundation models are *not trained* on the training data, but we show that zero-shot classification with foundation models can still result in poor group robustness.



Figure 2: Samples of different group shifts for robust evaluation (2 classes, 2 groups per class shown).

#### **3.2** Empirical findings of poor foundation model group robustness

To motivate the rest of this work, we now demonstrate the group robustness problem with foundation models. We first describe different natural group shifts for evaluation. We next detail primary baseline approaches. We finally summarize our findings after evaluating these baselines on 11 popular foundation models across 9 standard group robustness benchmarks used in prior work [40, 49, 61, 65, 67]. We present four representative scenarios based on training data assumptions and group robustness outcome. Critically, we find that zero-shot classification with foundation models may result in poor group robustness. We also find that baseline methods to improve downstream transfer do not consistently improve group robustness, and can make group robustness worse.

Dataset group shifts. We benchmark methods on the following sources of group shift (Figure 2):

- **Spurious confounders.** We evaluate across groups which may or may not carry spurious confounders—input features predictive for some, but not all groups in a class. For example, in Waterbirds [65, 75], a water background is a confounder for the waterbirds class.
- **Subclass variance.** We evaluate across groups which are different fine-grained subclasses. For example, in BREEDS Living-17 [67], the ape class includes images of gibbons and gorillas.
- Data source variance. We evaluate across groups which are the same class but sourced from different datasets. For example, we set up the CIFAR-10.02 dataset by combining CIFAR-10 [41] and CIFAR-10.2 [49]. The airplanes class contains samples from both datasets.

**Baseline methods.** To evaluate foundation model group robustness, we consider the following baseline methods. Following prior work [20, 36, 46, 50, 59], for all approaches we first compute N sample embeddings and C class embeddings using a foundation model. With foundation model embedding dimension D, let  $u_n \in \mathbb{R}^D$  be a sample embedding and  $c_n \in \mathbb{R}^D$  be a class embedding.

• Zero-shot classification [59]: We classify each sample via the nearest class embedding to its sample embedding  $u_n$ . Specifically, we compute the class-wise logits for each sample  $x_n$  as

$$f_{\theta}(x_n;\tau) = \hat{W}^{\top} \hat{u}_n / \tau \tag{3}$$

where  $\hat{u}_n = u_n/||u_n||$  is the ( $\ell$ -2) normalized sample embedding of  $x_n$ ,  $\hat{W} \in \mathbb{R}^{D \times C}$  is a matrix whose columns are the normalized class embeddings  $\{\hat{v}_c\}_{c=1}^C$ , and  $\tau$  is a temperature parameter. The highest class logit corresponds to the nearest neighbor and largest dot product. As standard, for class embeddings we convert each class name to a natural language prompt, *e.g.*, "photo of a [class name]", and feed the tokenized prompt to a foundation model's text encoder. As in prior work [59], we engineer class prompts by trying several templates. We defer details to Appendix A.2, such as optimal templates (Table 11) and a list of all templates tried (Table 20).

- Linear Probe [59, 76]: We train a linear classifier on top of training data sample embeddings. Specifically, with classifier  $f_{\theta}(u) = W^{\top}u$ , we update the weights  $W \in \mathbb{R}^{D \times C}$  with a cross-entropy loss applied over training data sample embeddings  $\{u_n\}_{n=1}^N$  and labels  $\{y_n\}_{n=1}^N$ .
- Adapter [22, 60]: We train a single 2-layer bottleneck multilayer perception (MLP) to output transformed sample embeddings, which we use instead of the original sample embeddings to classify with in the zero-shot procedure above. Specifically, with adapter hidden-layer dimension H, ReLU activation function  $\sigma$ , and adapter weights  $\phi = [W_1, W_2]$ —where  $W_1 \in \mathbb{R}^{D \times H}$  is a linear down-projection and  $W_2 \in \mathbb{R}^{H \times D}$  a linear up-projection—we compute "adapted" embeddings

$$f_{\phi}(u) = W_2^{\top} \sigma \left( W_1^{\top} u \right) \tag{4}$$

We classify samples with the zero-shot class matrix  $\hat{W}$ , temperature  $\tau$ , and normalized adapted embeddings  $\hat{f}_{\phi}(u) = f_{\theta}(u)/||f_{\phi}(u)||$ . The final outputs are given by  $f_{\theta}(u; \hat{W}, \tau) = \hat{W}^{\top} \hat{f}_{\phi}(u)/\tau$ . Like with linear probes, we update  $\phi$  with a cross-entropy loss using training data labels  $\{y_n\}_{n=1}^N$ and a softmax over the dot product-computed logits as class-wise probabilities.

For evaluation, we train both linear probes and adapters with standard empirical risk minimization (ERM), which aims to minimize the empirical risk:  $\hat{\mathcal{L}}(f_{\theta}) = \frac{1}{N} \sum_{n=1}^{N} \ell(f_{\theta}(u_n), y_n)$ .

Table 1: Baseline worst-group (WG) and average (Avg) accuracies with zero-shot classification, linear probes, and adapters. Best metric **in bold**. While training linear probes and adapters can improve group robustness (reducing the worst-group versus average accuracy gap by 57.4 pp on BREEDS Living-17), it can also result in poorer robustness (in red), increasing the gap by 74.9 pp on CelebA.

Method	Waterbirds			CelebA				BREEDS Living-17				CIFAR-10.02		
Accuracy (%)	WG	Avg	Gap	WG	Avg	Gap	WG	A	vg	Gap	WG	Avg	Gap	
Zero-shot	36.6	92.2	55.6	74.0	81.9	7.9	6.0	86	5.7	80.7	39.1	69.9	30.8	
Linear Probe	7.9	93.5	85.6	11.9	94.7	82.8	53.3	90	).8	37.5	51.3	77.7	26.4	
Adapter	60.8	96.0	35.2	36.1	94.2	58.1	70.7	94	4.0	23.3	68.8	86.0	17.2	
Table 2: Representative outcomes for improving group robustness.														
Class-wise Group Size Improved Group Robustness?														
Example Datas	set	Group	Shift	Largest	Sma	llest	Balance	d?	Linear Probe Ada			Adapte	er	
Waterbirds		Confo	under	1057	5	6	X		X					
CelebA		Confo	under	22880	13	87	X		×		X			
BREEDS Living-17		Subc	lass	1076	10	09	1			1		✓		
CIFAR-10.02		Data se	ource	4039	43	31	X	×		1		1		

**Discussion and representative outcomes.** In Table 1, we report worst-group and average accuracies along with their corresponding gaps on four representative group robustness datasets, using zero-shot classification, linear probes, and adapters on CLIP ResNet-50 embeddings. We select datasets to report based on training data setup and group robustness outcome, where we find that (i) the relative group size ratios, (ii) the type of group shift, and (iii) the choice of adapter or linear probe influences group robustness improvements. We note descriptive characteristics and outcomes in Table 2, and summarize three main takeaways below. Appendix A contains results for all datasets and models.

- 1 **Foundation model zero-shot classification may not be group robust**: Across datasets, we find that zero-shot classification with CLIP ResNet-50 embeddings can achieve 7.9 to 80.7 pp gaps between worst-group and average accuracy. Worryingly, poor group robustness is accompanied by high *average* error (from 69.9% to 92.9%), the usual metric for evaluating zero-shot classification. This further supports the importance of improving group robustness.
- 2 Efficient baselines do not consistently improve robustness: We find that while previously proposed linear probes and adapters are efficient ways to improve accuracy on downstream tasks, these benefits do not consistently carry over to improving group robustness.
  - When training data is balanced, both linear probes and adapters can substantially improve group robustness and worst-group accuracy (reducing the robustness gap by 43.2 and 54.7 pp respectively on BREEDS Living-17). However, when minority groups are rare, in some instances, approaches can hurt group robustness. On CelebA, adapters and linear probes increase the gap by 50.2 and 74.9 pp, and reduce worst-group accuracy by 37.9 and 62.1 pp.
- 3 We can improve group robustness with only foundation model embeddings: Our positive results suggest that poor zero-shot classification may not be because sample embeddings lack the information required to classify groups correctly. Rather, we may just require the right training strategies to learn how to better classify by this information.

Altogether, takeaways 1 and 2 motivate the need for methods to effectively improve robustness in the foundation model setting. Takeaway 3 suggests we can make progress on this problem.

# 4 Method

Having established the group robustness problem in Section 3, we now propose a simple contrastive adapter training strategy to improve group robustness. In Section 4.1, we setup our approach by identifying possible sources of limitation with standard adapter training. In Section 4.2, we then use these insights to propose a simple yet effective approach that counteracts these limitations.

## 4.1 Understanding prior limitations via embedding metrics

To guide a first-step strategy for improving robustness, we first outline high-level reasoning for why zero-shot and ERM-trained adapters fail to classify groups correctly. Recall that a key property of group robust classification is that all sample embeddings belonging to the same class should embed closer to their ground-truth class embedding than any other class embedding. If zero-shot classification for a specific class is accurate on average but not group robust, then in the pretrained

foundation model embedding space there exists groups that embed "close" to their ground-truth class embedding, and groups in the same class that embed "far away" (measured via cosine similarity). One way to interpret standard adapter training with FM embeddings via ERM is that it aims to bring these initially far apart sample embeddings closer to their ground-truth class embedding. Restating the standard sample cross-entropy loss with adapters makes this clear as an InfoNCE loss [14, 56]:

$$\ell(f_{\theta}(u), y) = -\log \frac{\exp(f_{\theta}(u) \, \bar{v}/\tau)}{\sum_{c=1}^{C} \exp(\hat{f}_{\theta}(u) \, \bar{v}_c/\tau)}$$
(5)

with sample embedding u as an anchor, class embedding v of ground-truth y as a single positive, and the other C-1 class embeddings as negatives. Via ERM of the sample cross-entropy loss, adapters thus bring zero-shot-incorrect anchors closer to their class embedding positives (minimizing Eq. 5).

However, in Section 3 we found this loss works in some scenarios but not others. Intuitively, Eq. 5 can fail to bring samples closer to their correct class embedding (*e.g.*, on CelebA). To find additional ways to bring points together, we hypothesize that poor robustness also accompanies poor similarity between *sample embeddings* from different groups but the same class. We verify this in Figure 3 by empirically measuring the average pairwise cosine similarity and group alignment loss  $\mathcal{L}_{align}$  [79]—which measures the pairwise Euclidean distance—between sample embeddings in the same class but different groups. We compare these metrics with embeddings computed with trained adapters and the initial foundation model embeddings, and find that higher worst-group accuracy corresponds to higher cosine similarity and lower alignment loss between groups in the same class.

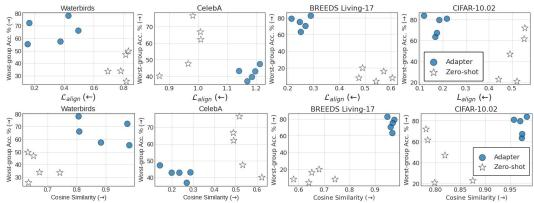


Figure 3: Across CLIP model architectures, cosine similarity and alignment loss between groups of the same class tracks worst-group error. Notably, training ERM adapters may fail to move these metrics in the desired direction, which corresponds with poorer robustness (*e.g.*, on CelebA).

#### 4.2 Approach: Contrastive Adapting

To improve robustness, we therefore propose to more effectively bring far away samples together by introducing greater training signal via other *sample* embeddings. Instead of limiting ourselves to a single class embedding positive and a limited set of C - 1 negatives, we expand our positives by including *sample* embeddings for points in the same class far away from the anchors among pretrained embeddings (*e.g.*, likely in different groups). We expand our negatives with sample embeddings from different classes. Following prior work [23, 79] that finds sampling *hard negatives* beneficial for robust contrastive learning, we also use the computed foundation model sample embeddings to sample negatives from points nearest to the anchors but in different classes. As the number of training data points N is often much larger than the number of classes C, these choices are further supported by prior work suggesting more positives and negatives are beneficial for contrastive learning [38, 63]. In practice, contrastive adapting is simple to implement with three components:

- Foundation model embedding and prediction: We compute FM embeddings over labeled training data. To guide sampling, we collect zero-shot predictions over this data.
- Contrastive sampling: For each class, we identify an "anchor" sample embedding  $u \in U$  that zero-shot predicts incorrectly, and P "positive" sample embeddings  $\mathcal{P}(u)$  that zero-shot classifies correctly. We do this as a heuristic for finding samples "far apart" in the FM embedding space, so pushing them together improves robustness over zero-shot. We also identify M hard "negative" sample embeddings  $\mathcal{M}(u)$  by computing the nearest neighbors to the anchors in different classes, using cosine similarity between the sample embeddings.

• Training objective: We use a supervised contrastive loss [38] with the sample embeddings, *i.e.* 

$$\ell_{\rm con}^{\rm sup}(f_{\theta}(u)) = \frac{-1}{P} \sum_{p \in \mathcal{P}(u)} \log \frac{\exp(\hat{f}_{\theta}(u)^{\top} \hat{f}_{\theta}(p)/\tau)}{\exp(\hat{f}_{\theta}(u)^{\top} \hat{f}_{\theta}(p)/\tau) + \sum_{m \in \mathcal{M}(u)} \exp(\hat{f}_{\theta}(u)^{\top} \hat{f}_{\theta}(m)/\tau)}$$
(6)

We also use a standard cross-entropy loss over minibatches of sample embeddings and their class embeddings. This aims to keep adapted embeddings close to their ground-truth class embeddings. To avoid undoing Eq. 6 and push "far away" points closer to their ground-truth class embeddings, we upsample the number of zero-shot incorrect samples to equal the number of zero-shot correct samples in each minibatch. We thus use contrastive supervision from class and sample embeddings.

**Robust generalization with adapters.** The contrastive loss in Equation 6 is also supported by recent results suggesting that minimizing the class-wise alignment loss  $\mathcal{L}_{align}$  helps bound the worst-group versus average error gap for that class (*cf*. Thm 3.1, Zhang et al. [79]). The bound however scales with the Lipschitz constant of the neural network, and upper bounds for estimating this constant can grow with the size of the network [19, 73]. However, as our adapters are small 2-layer MLPs, estimates of this constant suggest we can obtain better generalization with fewer training samples [25, 37, 53, 78]. In Section 5.3, we later show this corresponds to better data efficiency.

## 5 Experiments

We now validate that contrastive adapting enables effective and efficient group robustness. First, in Section 5.1, we evaluate the effectiveness of contrastive adapting against efficient methods to improve FM inference. We study whether the approach consistently improves worst-group accuracy and group robustness over zero-shot classification, how contrastive adapting compares against other efficient methods that only require pretrained model embeddings, and whether contrastive adapting scales to a variety of pretrained model architectures. Next, in Section 5.2, we shed further light on contrastive adapting's performance by studying the importance of its individual components, ablating the contrastive objective and sampling strategy. Finally, in Section 5.3, we study the efficiency of contrastive adapting against effective group robustness approaches. We find that the prior robustness gains are not only relative to other efficient FM training methods; contrastive adapting also enables state-of-the-art robustness on popular benchmarks, but with greater parameter and data efficiency.

#### 5.1 Robustness comparison for efficient foundation model methods

To first judge the effectiveness of contrastive adapting, we evaluate the method across the same set of initial robustness benchmarks and foundation model architectures discussed in Section 3. As in prior group robustness evaluation, we do not assume training groups labels, but do assume group labels in validation data for hyperparameter tuning and model selection [40]. We include experimental details for all models and hyperparameters in Appendix C.

As baselines, we compare against zero-shot classification [59], ERM linear probing [42, 59], and ERM adapter training [22]. We also compare against recent methods designed to improve downstream transfer in related settings, while similarly only requiring pretrained model embeddings:

- Weight space ensembling (WiSE-FT) [76], which first trains a linear classifier with standard ERM, and then ensembles the classifier outputs with the initial zero-shot predictions. While proposed for both training linear classifiers and finetuning the original weights of a foundation model, we focus on the linear classifier version for fair comparison in our setting.
- **Deep feature reweighting (DFR)** [39], which first trains a linear probe on embeddings computed from a pretrained model over group-balanced data. As we do not assume training group labels, we first infer groups using zero-shot classification with foundation model embeddings. As in prior work [47, 79], we treat the incorrect and correctly classified samples as proxies for different groups.

Finally, if we have validation group labels, we plausibly know what groups are in the test data. We thus also compare against **group-informed prompting** (Group Prompt ZS), which performs zero-shot classification using prompts with group information (*e.g.*, "a waterbird on a land background").

**Consistent robustness improvements over zero-shot.** In Figure 4 we report contrastive adapting's relative gains in worst-group accuracy over zero-shot classification on all 9 robustness benchmarks. Unlike prior adapter training approaches, contrastive adapting consistently improves group robustness over zero-shot classification, achieving 8.5 to 56.0 pp higher worst-group accuracy.

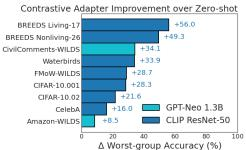
Table 3: Evaluation of methods for improving group robustness of CLIP models. Across representative benchmarks and CLIP models, contrastive adapters consistently improve worst-group accuracy over zero-shot classification (by 10.2 to 76.0 pp). 1st / 2nd best worst-group (WG) and robustness gaps **bolded** / underlined.

	W	Waterbirds			CelebA		BREEDS Living-17			CIFAR-10.02		
Method / Acc. (%)	WG	Avg	Gap	WG	Avg	Gap	WG	Avg	Gap	WG	Avg	Gap
Zero-shot (ZS)	36.6	92.2	55.6	74.0	81.9	7.9	6.0	86.7	80.7	39.1	69.9	30.8
😪 Group Prompt ZS	55.9	87.8	31.9	70.8	82.6	11.8	30.0	90.6	60.6	N/A	N/A	N/A
ວ ERM Linear Probe	7.9	93.5	85.6	11.9	94.7	82.8	53.3	90.8	37.5	51.3	77.7	26.4
ERM Linear Probe ERM Adapter WiSE-FT	60.8	96.0	35.2	36.1	94.2	58.1	70.7	94.0	23.3	68.8	86.0	17.2
🕉 WiSE-FT	49.8	91.0	41.2	85.6	88.6	3.0	53.3	90.8	37.5	58.2	79.1	20.9
▲ DFR (Subsample)	63.9	91.8	27.9	76.9	92.5	15.6	46.7	89.4	42.7	45.0	75.0	30.0
DFR (Subsample) DFR (Upsample)	51.3	92.4	$\overline{41.1}$	89.6	91.8	2.2	44.0	86.4	42.4	38.5	77.9	39.4
Contrastive Adapter	83.7	89.4	5.7	90.0	90.7	$\overline{0.7}$	<u>62.0</u>	90.9	<u>28.9</u>	<u>60.7</u>	80.9	20.2
Zero-shot (ZS)	25.7	87.3	61.6	62.1	71.9	9.8	4.0	86.6	82.6	72.0	93.2	21.2
	27.4	85.5	58.1	72.4	81.8	9.4	48.0	96.6	48.6	N/A	N/A	N/A
ERM Linear Probe	65.9	97.6	31.7	28.3	94.7	66.4	84.0	98.6	14.6	87.5	96.1	8.6
ERM Adapter	78.4	97.8	19.4	36.7	94.2	57.5	82.8	98.2	15.5	87.0	96.9	9.9
	65.9	97.6	31.7	80.0	87.4	7.4	84.0	98.6	14.6	87.5	97.0	9.5
DFR (Subsample) DFR (Upsample)	51.9	95.7	43.8	76.3	92.1	15.8	84.0	98.5	14.5	85.5	96.6	11.1
DFR (Upsample)	65.9	96.1	30.2	83.7	91.2	7.5	78.7	97.3	18.6	72.5	93.8	21.3
Contrastive Adapter	86.9	96.2	9.3	84.6	90.4	5.8	80.0	97.5	17.5	82.2	96.1	13.9
Table 4: On the Waterbi	rds datas	set, con	trastive	adapte	ers cons	istently	/ impro	ve grou	p robus	tness a	cross va	arious

vision-language large pretrained models (CLIP [59], CLOOB [20]) and backbones (ResNets and ViTs).

	CLOOB RN-50		CLOOB RN-50x4			CLIP RN-101			CLIP ViT-B/32			CLIP ViT-B/16			
Accuracy (%)	WG	Avg	Gap	WG	Avg	Gap	WG	Avg	Gap	WG	Avg	Gap	WG	Avg	Gap
Zero-shot	41.6	60.4	18.8	24.1	51.1	27	33.6	90.0	56.4	47.0	88.8	41.8	34.0	88.1	54.1
Contrastive Adapter	83.0	86.8	3.8	85.8	88.5	2.7	82.0	86.0	4.0	80.7	84.2	3.5	83.1	90.9	7.8

**Representative dataset evaluation.** In Table 3 we compare contrastive adapting to other lightweight methods for improving robustness. We evaluate with group-imbalanced and balanced training data across spurious confounder, subclass, and data source group shifts, using CLIP ResNet-50 (RN-50) and CLIP ViT-L/14 models. On average, contrastive adapters raise worst-group accuracy by 12.4 and 4.1 pp over the next best methods on CLIP RN-50 and ViT-L/14 models.



Transfer across architectures. We also study how the prior contrastive adapting improvements transfer to other pretrained models. Table 4 shows contrastive adapters substantially improve group robustness for by 33.7 to 61.7 pp via training adapters with only 0.52% to 1.03% of the model parameters [20, 59].

Figure 4: Across 9 group robustness benchmarks, contrastive adapting consistently improves worstgroup acc. over pretrained zero-shot classification. models such as CLOOB [20]. The method also scales across model sizes, raising worst-group accuracy

# 5.2 Ablation on sampling strategy and contrastive training objective

To next better understand how contrastive adapting's individual components affect group robustness, we ablate the proposed contrastive objective (Eq. 6) and "hard" sampling strategy, and report worstgroup and average accuracies on CLIP RN-50 adapters (Table 5). On three datasets, we find the contrastive loss alone improves robustness more than hard sampling alone. However, on Waterbirds and CelebA-where ERM adapters perform poorly-having both components substantially improves robustness (+5.5 to 8.5 pp). Meanwhile, on BREEDS Living-17 and CIFAR-10.02—where ERM adapters perform best across all methods-removing hard sampling improves contrastive adapting performance. On these datasets, the random sampling in ERM may be *beneficial* (discussed further in App. E.6). Contrastive adapting may thus also benefit from random sampling in these settings.

## 5.3 Measuring efficiency among effective group robustness solutions

While in Section 5.1, we found contrastive adapters could significantly improve group robustness for foundation models, we now expand on contrastive adapting's efficiency. We find that for group robust classification in general, contrastive adapting can achieve state-of-the-art performance despite only training  $\leq 1\%$  of the usual model parameters. The lightweight nature of contrastive adapting also leads to better data efficiency than existing state-of-the-art approaches.

Table 5: Contrastive adapter ablation over contrastive loss and sampling. When ERM obtains poor worst-group (WG) accuracy, both contrastive loss and "hard" sampling lead to best robustness. When ERM improves WG acc. over zero-shot (c.f. Table 3, *i.e.* random sampling helps), no hard sampling also helps contrastive adapters.

and over zero shot (ent facto o, tet fandon samping helps), no hald samping also helps contrastive adapters.												
Adapter Ablation	Contrastive	Hard	Water	birds	Cele	ebA	BREEDS	Living-17	CIFAR-10.02			
	Loss	Sampling	WG	Avg.	WG	Avg.	WG	Avg.	WG	Avg.		
ERM	X	X	$60.8 \pm 0.9$	$96.0 \pm 0.1$	$36.1 \pm 1.4$	$94.2 \pm 0.2$	$70.7 \pm 0.9$	$94.0 \pm 0.1$	$68.8\pm0.5$	$86.0 \pm 0.5$		
Hard sample only	×	1	$56.3 \pm 1.5$	$81.4 \pm 0.5$	$84.5 \pm 3.2$	$92.6 \pm 0.4$	$58.7 \pm 4.9$	$89.6 \pm 0.8$	$58.5 \pm 2.0$	$80.4 \pm 0.7$		
Contrastive only	1	×	$75.2 \pm 1.0$	$94.0 \pm 0.1$	$51.4 \pm 5.9$	$93.2 \pm 2.6$	$67.4 \pm 0.9$	$91.8 \pm 0.2$	$66.9 \pm 1.2$	$82.9 \pm 0.3$		
Default proposed	1	1	$83.7\pm0.7$	$89.4\pm0.9$	$90.0\pm0.4$	$90.7\pm0.4$	$62.0 \pm 1.6$	$90.9\pm0.3$	$60.7 \pm 1.7$	$80.9\pm0.2$		

Table 6: On popular Waterbirds and CelebA benchmarks, contrastive adapters achieve near state-of-the-art worst-group accuracy (WG Acc.) with  $\leq 1\%$  of the trainable parameters.  $\Delta$ Acc. is percentage point gap with prior SoTA. **1st** / 2nd best metrics **bolded** / underlined. We report numbers from original works.

		Waterbirds					
Model	# Trained Params	% Params	Method	WG Acc. (%)	$\Delta Acc.$	WG Acc. (%)	$\Delta Acc.$
			EIIL [16]	78.7	-10.3	83.3	-6.5
	25557032		CIM [72]	83.6	-5.4	83.6	-6.2
ResNet-50		100	JTT [47]	86.7	-2.3	81.1	-8.7
Residet-30	25557052	100	RWY [34]	86.1	-2.9	82.9	-6.9
			CNC [79]	88.5	-0.5	88.8	-1.0
			SSA [52]	89.0	0.0	89.8	0.0
Adapter + CLIP RN-50	263424	1.03	Ours	83.7	-5.3	90.0	0.2
Adapter + CLIP ViT-L/14	197632	0.77	Ours	86.9	-2.1	84.6	-5.2

**Robustness comparison to state-of-the-art methods.** In Table 6, we evaluate how contrastive adapting with CLIP RN-50 and ViT-L/14 embeddings compares to current state-of-the-art robustness techniques. We use the popular Waterbirds and CelebA datasets. Existing group robustness methods train ImageNet-pretrained ResNet-50s. On both datasets, contrastive adapting achieves comparable worst-group accuracy to these methods, despite only training  $\leq 1\%$  of their parameters. Notably, contrastive adapting outperforms some methods by up to 5.0 and 10.1 pp for Waterbirds and CelebA, and only falls short of the state-of-the-art Spread Spurious Attribute (SSA) method by 2.1 pp on Waterbirds. These results suggest contrastive adapters not only effectively improve group robustness for pretrained models, but also enable competitive robust classification in general at a fraction of prior approaches' trainable parameter counts.

**Data efficiency evaluation.** Beyond model parameter count, we also study if the lightweight nature of contrastive adapting transfers to better data efficiency. We compare contrastive adapting to the best performing SSA on subsampled versions of Waterbirds. To evaluate how well methods maintain group robustness with less training data available, we keep group ratios preserved (*i.e.*, 1% of all training samples belongs to the smallest Waterbirds group [65]).

Figure 5 shows that contrastive adapting substantially outperforms SSA in lower data regimes. With only

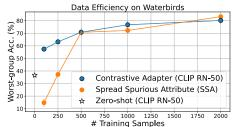


Figure 5: With less data, contrastive adapters maintain higher group robustness than zero-shot and significantly outperform standard models trained with the state-of-the-art SSA method.

100 and 250 training samples, contrastive adapting outperforms SSA-trained ResNet-50s by 42.6 and 25.9 pp. With 100 training samples, contrastive adapting still achieves 20.8 pp higher worst-group accuracy than zero-shot classification with only 1 training sample in the smallest Waterbirds group. In contrast, SSA's accuracy drops significantly, resulting in 17.6 pp lower worst-group accuracy than zero-shot classification. To connect this fewer data result to our generalization discussion in Section 4.2, with prior methods [19] we estimate the trained adapter Lipschitz constant. We estimate the constant to be 29.3, much lower than that reported for larger networks (*e.g.*, ResNet-50s) [19, 73].

#### 6 Conclusion

We study the group robustness of popular foundation models. We find their zero-shot classification may not be robust to various group shifts, establish that baseline linear probe and adapter strategies do not reliably improve robustness, and propose a simple adapter strategy to significantly and consistently improve FM robustness without finetuning. This suggests FM embeddings do contain group-relevant information, and we show that we can use FM embeddings to efficiently achieve state-of-the-art robust classification. We recognize the limitations of computational solutions to subgroup performance disparities, and the need to understand FMs in broader socio-technical systems [9].

# 7 Acknowledgements and Funding

We thank Simran Arora, Megan Leszczynski, Kush Bhatia, Maya Varma, Gautam Machiraju, and Laurel Orr for helpful discussions and feedback.

We gratefully acknowledge the funding support of NIH under No. U54EB020405 (Mobilize), NSF under Nos. CCF1763315 (Beyond Sparsity), CCF1563078 (Volume to Velocity), and 1937301 (RTML); ARL under No. W911NF-21-2-0251 (Interactive Human-AI Teaming); ONR under No. N000141712266 (Unifying Weak Supervision); ONR N00014-20-1-2480: Understanding and Applying Non-Euclidean Geometry in Machine Learning; N000142012275 (NEPTUNE); NXP, Xilinx, LETI-CEA, Intel, IBM, Microsoft, NEC, Toshiba, TSMC, ARM, Hitachi, BASF, Accenture, Ericsson, Qualcomm, Analog Devices, Google Cloud, Salesforce, Total, the HAI-GCP Cloud Credits for Research program, the Stanford Data Science Initiative (SDSI), and members of the Stanford DAWN project: Facebook, Google, and VMWare. The U.S. Government is authorized to reproduce and distribute reprints for Governmental purposes notwithstanding any copyright notation thereon. Any opinions, findings, and conclusions or recommendations expressed in this material are those of the authors and do not necessarily reflect the views, policies, or endorsements, either expressed or implied, of NIH, ONR, or the U.S. Government.

We have no other additional revenues to disclose related to this work.

## References

- [1] Faruk Ahmed, Yoshua Bengio, Harm van Seijen, and Aaron C. Courville. Systematic generalisation with group invariant predictions. In *ICLR*, 2021.
- [2] Martin Arjovsky, Léon Bottou, Ishaan Gulrajani, and David Lopez-Paz. Invariant risk minimization. *arXiv preprint arXiv:1907.02893*, 2019.
- [3] Hyojin Bahng, Ali Jahanian, Swami Sankaranarayanan, and Phillip Isola. Visual prompting: Modifying pixel space to adapt pre-trained models. *arXiv preprint arXiv:2203.17274*, 2022.
- [4] Andrei Barbu, David Mayo, Julian Alverio, William Luo, Christopher Wang, Dan Gutfreund, Josh Tenenbaum, and Boris Katz. Objectnet: A large-scale bias-controlled dataset for pushing the limits of object recognition models. In H. Wallach, H. Larochelle, A. Beygelzimer, F. d'Alché-Buc, E. Fox, and R. Garnett, editors, Advances in Neural Information Processing Systems, volume 32. Curran Associates, Inc., 2019. URL https://proceedings.neurips. cc/paper/2019/file/97af07a14cacba681feacf3012730892-Paper.pdf.
- [5] Sara Beery, Grant Van Horn, and Pietro Perona. Recognition in terra incognita. In *Proceedings* of the European Conference on Computer Vision (ECCV), pages 456–473, 2018.
- [6] Hugo Berg, Siobhan Mackenzie Hall, Yash Bhalgat, Wonsuk Yang, Hannah Rose Kirk, Aleksandar Shtedritski, and Max Bain. A prompt array keeps the bias away: Debiasing vision-language models with adversarial learning. *arXiv preprint arXiv:2203.11933*, 2022.
- [7] Sid Black, Leo Gao, Phil Wang, Connor Leahy, and Stella Biderman. GPT-Neo: Large Scale Autoregressive Language Modeling with Mesh-Tensorflow, March 2021. URL https: //doi.org/10.5281/zenodo.5297715. If you use this software, please cite it using these metadata.
- [8] Su Lin Blodgett, Lisa Green, and Brendan O'Connor. Demographic dialectal variation in social media: A case study of african-american english. *arXiv preprint arXiv:1608.08868*, 2016.
- [9] Rishi Bommasani, Drew A Hudson, Ehsan Adeli, Russ Altman, Simran Arora, Sydney von Arx, Michael S Bernstein, Jeannette Bohg, Antoine Bosselut, Emma Brunskill, et al. On the opportunities and risks of foundation models. *arXiv preprint arXiv:2108.07258*, 2021.
- [10] Daniel Borkan, Lucas Dixon, Jeffrey Sorensen, Nithum Thain, and Lucy Vasserman. Nuanced metrics for measuring unintended bias with real data for text classification. *CoRR*, abs/1903.04561, 2019. URL http://arxiv.org/abs/1903.04561.

- [11] Tom Brown, Benjamin Mann, Nick Ryder, Melanie Subbiah, Jared D Kaplan, Prafulla Dhariwal, Arvind Neelakantan, Pranav Shyam, Girish Sastry, Amanda Askell, et al. Language models are few-shot learners. Advances in neural information processing systems, 33:1877–1901, 2020.
- [12] Joy Buolamwini and Timnit Gebru. Gender shades: Intersectional accuracy disparities in commercial gender classification. In *Conference on fairness, accountability and transparency*, pages 77–91. PMLR, 2018.
- [13] Jonathon Byrd and Zachary Lipton. What is the effect of importance weighting in deep learning? In *International Conference on Machine Learning*, pages 872–881. PMLR, 2019.
- [14] Ting Chen, Simon Kornblith, Mohammad Norouzi, and Geoffrey Hinton. A simple framework for contrastive learning of visual representations. In *International conference on machine learning*, pages 1597–1607. PMLR, 2020.
- [15] Gordon Christie, Neil Fendley, James Wilson, and Ryan Mukherjee. Functional map of the world. In *Proceedings of the IEEE Conference on Computer Vision and Pattern Recognition*, pages 6172–6180, 2018.
- [16] Elliot Creager, Jörn-Henrik Jacobsen, and Richard Zemel. Environment inference for invariant learning. In *International Conference on Machine Learning*, pages 2189–2200. PMLR, 2021.
- [17] Yin Cui, Menglin Jia, Tsung-Yi Lin, Yang Song, and Serge Belongie. Class-balanced loss based on effective number of samples. In *Proceedings of the IEEE/CVF Conference on Computer Vision and Pattern Recognition*, pages 9268–9277, 2019.
- [18] Karan Desai and Justin Johnson. Virtex: Learning visual representations from textual annotations. In *Proceedings of the IEEE/CVF Conference on Computer Vision and Pattern Recognition*, pages 11162–11173, 2021.
- [19] Mahyar Fazlyab, Alexander Robey, Hamed Hassani, Manfred Morari, and George Pappas. Efficient and accurate estimation of lipschitz constants for deep neural networks. *Advances in Neural Information Processing Systems*, 32, 2019.
- [20] Andreas Fürst, Elisabeth Rumetshofer, Viet Tran, Hubert Ramsauer, Fei Tang, Johannes Lehner, David Kreil, Michael Kopp, Günter Klambauer, Angela Bitto-Nemling, et al. Cloob: Modern hopfield networks with infoloob outperform clip. arXiv preprint arXiv:2110.11316, 2021.
- [21] Leo Gao, Stella Biderman, Sid Black, Laurence Golding, Travis Hoppe, Charles Foster, Jason Phang, Horace He, Anish Thite, Noa Nabeshima, et al. The pile: An 800gb dataset of diverse text for language modeling. arXiv preprint arXiv:2101.00027, 2020.
- [22] Peng Gao, Shijie Geng, Renrui Zhang, Teli Ma, Rongyao Fang, Yongfeng Zhang, Hongsheng Li, and Yu Qiao. Clip-adapter: Better vision-language models with feature adapters. arXiv preprint arXiv:2110.04544, 2021.
- [23] Songwei Ge, Shlok Mishra, Chun-Liang Li, Haohan Wang, and David Jacobs. Robust contrastive learning using negative samples with diminished semantics. *Advances in Neural Information Processing Systems*, 34, 2021.
- [24] Giorgio Giannone, Serhii Havrylov, Jordan Massiah, Emine Yilmaz, and Yunlong Jiao. Just mix once: Mixing samples with implicit group distribution. In *NeurIPS 2021 Work-shop on Distribution Shifts*, 2021. URL https://www.amazon.science/publications/just-mix-once-mixing-samples-with-implicit-group-distribution.
- [25] Henry Gouk, Eibe Frank, Bernhard Pfahringer, and Michael J Cree. Regularisation of neural networks by enforcing lipschitz continuity. *Machine Learning*, 110(2):393–416, 2021.
- [26] Ishaan Gulrajani and David Lopez-Paz. In search of lost domain generalization. *arXiv preprint arXiv:2007.01434*, 2020.
- [27] Tatsunori Hashimoto, Megha Srivastava, Hongseok Namkoong, and Percy Liang. Fairness without demographics in repeated loss minimization. In *International Conference on Machine Learning*, pages 1929–1938. PMLR, 2018.

- [28] Haibo He and Edwardo A Garcia. Learning from imbalanced data. *IEEE Transactions on knowledge and data engineering*, 21(9):1263–1284, 2009.
- [29] Kaiming He, Xiangyu Zhang, Shaoqing Ren, and Jian Sun. Deep residual learning for image recognition. In *Proceedings of the IEEE conference on computer vision and pattern recognition*, pages 770–778, 2016.
- [30] D. Hendrycks, S. Basart, N. Mu, S. Kadavath, F. Wang, E. Dorundo, R. Desai, T. Zhu, S. Parajuli, M. Guo, D. Song, J. Steinhardt, and J. Gilmer. The many faces of robustness: A critical analysis of out-of-distribution generalization. In 2021 IEEE/CVF International Conference on Computer Vision (ICCV), pages 8320–8329, Los Alamitos, CA, USA, oct 2021. IEEE Computer Society. doi: 10.1109/ICCV48922.2021.00823.
- [31] Dan Hendrycks and Thomas Dietterich. Benchmarking neural network robustness to common corruptions and perturbations. In *International Conference on Learning Representations*, 2019. URL https://openreview.net/forum?id=HJz6tiCqYm.
- [32] Dan Hendrycks, Kevin Zhao, Steven Basart, Jacob Steinhardt, and Dawn Song. Natural adversarial examples. In *Proceedings of the IEEE/CVF Conference on Computer Vision and Pattern Recognition (CVPR)*, pages 15262–15271, June 2021.
- [33] Neil Houlsby, Andrei Giurgiu, Stanislaw Jastrzebski, Bruna Morrone, Quentin De Laroussilhe, Andrea Gesmundo, Mona Attariyan, and Sylvain Gelly. Parameter-efficient transfer learning for NLP. In Kamalika Chaudhuri and Ruslan Salakhutdinov, editors, *Proceedings of the 36th International Conference on Machine Learning*, volume 97 of *Proceedings of Machine Learning Research*, pages 2790–2799. PMLR, 09–15 Jun 2019. URL https://proceedings.mlr. press/v97/houlsby19a.html.
- [34] Badr Youbi Idrissi, Martin Arjovsky, Mohammad Pezeshki, and David Lopez-Paz. Simple data balancing achieves competitive worst-group-accuracy. *arXiv preprint arXiv:2110.14503*, 2021.
- [35] Sergey Ioffe and Christian Szegedy. Batch normalization: Accelerating deep network training by reducing internal covariate shift. In *International conference on machine learning*, pages 448–456. PMLR, 2015.
- [36] Chao Jia, Yinfei Yang, Ye Xia, Yi-Ting Chen, Zarana Parekh, Hieu Pham, Quoc Le, Yun-Hsuan Sung, Zhen Li, and Tom Duerig. Scaling up visual and vision-language representation learning with noisy text supervision. In *International Conference on Machine Learning*, pages 4904–4916. PMLR, 2021.
- [37] Matt Jordan and Alexandros G Dimakis. Exactly computing the local lipschitz constant of relu networks. *Advances in Neural Information Processing Systems*, 33:7344–7353, 2020.
- [38] Prannay Khosla, Piotr Teterwak, Chen Wang, Aaron Sarna, Yonglong Tian, Phillip Isola, Aaron Maschinot, Ce Liu, and Dilip Krishnan. Supervised contrastive learning. In Advances in Neural Information Processing Systems, volume 33, pages 18661–18673, 2020.
- [39] Polina Kirichenko, Pavel Izmailov, and Andrew Gordon Wilson. Last layer re-training is sufficient for robustness to spurious correlations. *arXiv preprint arXiv:2204.02937*, 2022.
- [40] Pang Wei Koh, Shiori Sagawa, Sang Michael Xie, Marvin Zhang, Akshay Balsubramani, Weihua Hu, Michihiro Yasunaga, Richard Lanas Phillips, Irena Gao, Tony Lee, et al. Wilds: A benchmark of in-the-wild distribution shifts. In *International Conference on Machine Learning*, pages 5637–5664. PMLR, 2021.
- [41] Alex Krizhevsky. Learning multiple layers of features from tiny images. 2009.
- [42] Ananya Kumar, Aditi Raghunathan, Robbie Jones, Tengyu Ma, and Percy Liang. Finetuning can distort pretrained features and underperform out-of-distribution. *arXiv preprint arXiv:2202.10054*, 2022.
- [43] Yoav Levine, Itay Dalmedigos, Ori Ram, Yoel Zeldes, Daniel Jannai, Dor Muhlgay, Yoni Osin, Opher Lieber, Barak Lenz, Shai Shalev-Shwartz, et al. Standing on the shoulders of giant frozen language models. arXiv preprint arXiv:2204.10019, 2022.

- [44] D. Li, Y. Yang, Y. Song, and T. M. Hospedales. Deeper, broader and artier domain generalization. In 2017 IEEE International Conference on Computer Vision (ICCV), pages 5543–5551, 2017.
- [45] Xiang Lisa Li and Percy Liang. Prefix-tuning: Optimizing continuous prompts for generation. arXiv preprint arXiv:2101.00190, 2021.
- [46] Yangguang Li, Feng Liang, Lichen Zhao, Yufeng Cui, Wanli Ouyang, Jing Shao, Fengwei Yu, and Junjie Yan. Supervision exists everywhere: A data efficient contrastive language-image pre-training paradigm. arXiv preprint arXiv:2110.05208, 2021.
- [47] Evan Z Liu, Behzad Haghgoo, Annie S Chen, Aditi Raghunathan, Pang Wei Koh, Shiori Sagawa, Percy Liang, and Chelsea Finn. Just train twice: Improving group robustness without training group information. In *International Conference on Machine Learning*, pages 6781–6792. PMLR, 2021.
- [48] Ziwei Liu, Ping Luo, Xiaogang Wang, and Xiaoou Tang. Deep learning face attributes in the wild. In *Proceedings of the IEEE international conference on computer vision*, pages 3730–3738, 2015.
- [49] Shangyun Lu, Bradley Nott, Aaron Olson, Alberto Todeschini, Hossein Vahabi, Yair Carmon, and Ludwig Schmidt. Harder or different? a closer look at distribution shift in dataset reproduction. In *ICML Workshop on Uncertainty and Robustness in Deep Learning*, 2020.
- [50] Norman Mu, Alexander Kirillov, David Wagner, and Saining Xie. Slip: Self-supervision meets language-image pre-training. arXiv preprint arXiv:2112.12750, 2021.
- [51] Junhyun Nam, Hyuntak Cha, Sungsoo Ahn, Jaeho Lee, and Jinwoo Shin. Learning from failure: De-biasing classifier from biased classifier. In *Advances in Neural Information Processing Systems*, volume 33, pages 20673–20684, 2020.
- [52] Junhyun Nam, Jaehyung Kim, Jaeho Lee, and Jinwoo Shin. Spread spurious attribute: Improving worst-group accuracy with spurious attribute estimation. arXiv preprint arXiv:2204.02070, 2022.
- [53] Behnam Neyshabur, Srinadh Bhojanapalli, and Nathan Srebro. A pac-bayesian approach to spectrally-normalized margin bounds for neural networks. arXiv preprint arXiv:1707.09564, 2017.
- [54] Jianmo Ni, Jiacheng Li, and Julian McAuley. Justifying recommendations using distantlylabeled reviews and fine-grained aspects. In Proceedings of the 2019 Conference on Empirical Methods in Natural Language Processing and the 9th International Joint Conference on Natural Language Processing (EMNLP-IJCNLP), pages 188–197, Hong Kong, China, November 2019. Association for Computational Linguistics. doi: 10.18653/v1/D19-1018. URL https: //aclanthology.org/D19-1018.
- [55] Luke Oakden-Rayner, Jared Dunnmon, Gustavo Carneiro, and Christopher Ré. Hidden stratification causes clinically meaningful failures in machine learning for medical imaging. In Proceedings of the ACM conference on health, inference, and learning, pages 151–159, 2020.
- [56] Aaron van den Oord, Yazhe Li, and Oriol Vinyals. Representation learning with contrastive predictive coding. arXiv preprint arXiv:1807.03748, 2018.
- [57] Jonas Pfeiffer, Andreas Rücklé, Clifton Poth, Aishwarya Kamath, Ivan Vulić, Sebastian Ruder, Kyunghyun Cho, and Iryna Gurevych. AdapterHub: A framework for adapting transformers. In Proceedings of the 2020 Conference on Empirical Methods in Natural Language Processing: System Demonstrations, pages 46–54, Online, October 2020. Association for Computational Linguistics. doi: 10.18653/v1/2020.emnlp-demos.7. URL https://aclanthology.org/ 2020.emnlp-demos.7.
- [58] Jonas Pfeiffer, Aishwarya Kamath, Andreas Rücklé, Kyunghyun Cho, and Iryna Gurevych. AdapterFusion: Non-destructive task composition for transfer learning. In Proceedings of the 16th Conference of the European Chapter of the Association for Computational Linguistics: Main Volume, pages 487–503, Online, April 2021. Association for Computational Linguistics. doi: 10.18653/v1/2021.eacl-main.39. URL https://aclanthology.org/2021. eacl-main.39.

- [59] Alec Radford, Jong Wook Kim, Chris Hallacy, Aditya Ramesh, Gabriel Goh, Sandhini Agarwal, Girish Sastry, Amanda Askell, Pamela Mishkin, Jack Clark, et al. Learning transferable visual models from natural language supervision. In *International Conference on Machine Learning*, pages 8748–8763. PMLR, 2021.
- [60] S-A Rebuffi, H. Bilen, and A. Vedaldi. Learning multiple visual domains with residual adapters. In *Advances in Neural Information Processing Systems*, 2017.
- [61] Benjamin Recht, Rebecca Roelofs, Ludwig Schmidt, and Vaishaal Shankar. Do cifar-10 classifiers generalize to cifar-10? *arXiv preprint arXiv:1806.00451*, 2018.
- [62] Benjamin Recht, Rebecca Roelofs, Ludwig Schmidt, and Vaishaal Shankar. Do ImageNet classifiers generalize to ImageNet? In Kamalika Chaudhuri and Ruslan Salakhutdinov, editors, Proceedings of the 36th International Conference on Machine Learning, volume 97 of Proceedings of Machine Learning Research, pages 5389–5400. PMLR, 09–15 Jun 2019. URL https://proceedings.mlr.press/v97/recht19a.html.
- [63] J. Robinson, Ching-Yao Chuang, S. Sra, and S. Jegelka. Contrastive learning with hard negative samples. In *International Conference on Learning Representations*, 2021.
- [64] Kate Saenko, Brian Kulis, Mario Fritz, and Trevor Darrell. Adapting visual category models to new domains. In Kostas Daniilidis, Petros Maragos, and Nikos Paragios, editors, *Computer Vision – ECCV 2010*, pages 213–226, Berlin, Heidelberg, 2010. Springer Berlin Heidelberg. ISBN 978-3-642-15561-1.
- [65] Shiori Sagawa, Pang Wei Koh, Tatsunori B Hashimoto, and Percy Liang. Distributionally robust neural networks for group shifts: On the importance of regularization for worst-case generalization. In *International Conference on Learning Representations*, 2019.
- [66] Shiori Sagawa, Aditi Raghunathan, Pang Wei Koh, and Percy Liang. An investigation of why overparameterization exacerbates spurious correlations. In *International Conference on Machine Learning*, pages 8346–8356. PMLR, 2020.
- [67] Shibani Santurkar, Dimitris Tsipras, and Aleksander Madry. Breeds: Benchmarks for subpopulation shift. *arXiv preprint arXiv:2008.04859*, 2020.
- [68] Hidetoshi Shimodaira. Improving predictive inference under covariate shift by weighting the log-likelihood function. *Journal of statistical planning and inference*, 90(2):227–244, 2000.
- [69] Amanpreet Singh, Ronghang Hu, Vedanuj Goswami, Guillaume Couairon, Wojciech Galuba, Marcus Rohrbach, and Douwe Kiela. Flava: A foundational language and vision alignment model. arXiv preprint arXiv:2112.04482, 2021.
- [70] Sahil Singla, Mazda Moayeri, and Soheil Feizi. Core risk minimization using salient imagenet. *arXiv preprint arXiv:2203.15566*, 2022.
- [71] Nimit Sohoni, Jared Dunnmon, Geoffrey Angus, Albert Gu, and Christopher Ré. No subclass left behind: Fine-grained robustness in coarse-grained classification problems. In *Advances in Neural Information Processing Systems*, volume 33, pages 19339–19352, 2020.
- [72] Saeid Asgari Taghanaki, Kristy Choi, Amir Khasahmadi, and Anirudh Goyal. Robust representation learning via perceptual similarity metrics. *arXiv preprint arXiv:2106.06620*, 2021.
- [73] Aladin Virmaux and Kevin Scaman. Lipschitz regularity of deep neural networks: analysis and efficient estimation. *Advances in Neural Information Processing Systems*, 31, 2018.
- [74] Haohan Wang, Songwei Ge, Zachary Lipton, and Eric P Xing. Learning robust global representations by penalizing local predictive power. In Advances in Neural Information Processing Systems, pages 10506–10518, 2019.
- [75] P. Welinder, S. Branson, T. Mita, C. Wah, F. Schroff, S. Belongie, and P. Perona. Caltech-UCSD Birds 200. Technical Report CNS-TR-2010-001, California Institute of Technology, 2010.

- [76] Mitchell Wortsman, Gabriel Ilharco, Mike Li, Jong Wook Kim, Hannaneh Hajishirzi, Ali Farhadi, Hongseok Namkoong, and Ludwig Schmidt. Robust fine-tuning of zero-shot models. arXiv preprint arXiv:2109.01903, 2021.
- [77] Yuan Yao, Ao Zhang, Zhengyan Zhang, Zhiyuan Liu, Tat-Seng Chua, and Maosong Sun. Cpt: Colorful prompt tuning for pre-trained vision-language models. *arXiv preprint arXiv:2109.11797*, 2021.
- [78] Yuichi Yoshida and Takeru Miyato. Spectral norm regularization for improving the generalizability of deep learning. *arXiv preprint arXiv:1705.10941*, 2017.
- [79] Michael Zhang, Nimit S Sohoni, Hongyang R Zhang, Chelsea Finn, and Christopher Ré. Correct-n-contrast: A contrastive approach for improving robustness to spurious correlations. arXiv preprint arXiv:2203.01517, 2022.
- [80] Renrui Zhang, Rongyao Fang, Peng Gao, Wei Zhang, Kunchang Li, Jifeng Dai, Yu Qiao, and Hongsheng Li. Tip-adapter: Training-free clip-adapter for better vision-language modeling. *arXiv preprint arXiv:2111.03930*, 2021.
- [81] Yuhao Zhang, Hang Jiang, Yasuhide Miura, Christopher D Manning, and Curtis P Langlotz. Contrastive learning of medical visual representations from paired images and text. *arXiv* preprint arXiv:2010.00747, 2020.
- [82] Bingchen Zhao, Shaozuo Yu, Wufei Ma, Mingxin Yu, Shenxiao Mei, Angtian Wang, Ju He, Alan L. Yuille, and Adam Kortylewski. Robin : A benchmark for robustness to individual nuisancesin real-world out-of-distribution shifts. *CoRR*, abs/2111.14341, 2021. URL https: //arxiv.org/abs/2111.14341.
- [83] Kaiyang Zhou, Jingkang Yang, Chen Change Loy, and Ziwei Liu. Learning to prompt for vision-language models. *arXiv preprint arXiv:2109.01134*, 2021.
- [84] Kaiyang Zhou, Jingkang Yang, Chen Change Loy, and Ziwei Liu. Conditional prompt learning for vision-language models. *arXiv preprint arXiv:2203.05557*, 2022.

# Checklist

- 1. For all authors...
  - (a) Do the main claims made in the abstract and introduction accurately reflect the paper's contributions and scope? [Yes]
  - (b) Did you describe the limitations of your work? [Yes] See Appendix.
  - (c) Did you discuss any potential negative societal impacts of your work? [Yes] See Appendix.
  - (d) Have you read the ethics review guidelines and ensured that your paper conforms to them? [Yes]
- 2. If you are including theoretical results...
  - (a) Did you state the full set of assumptions of all theoretical results? [N/A] We do not include theoretical results
  - (b) Did you include complete proofs of all theoretical results? [N/A] Not Applicable
- 3. If you ran experiments...
  - (a) Did you include the code, data, and instructions needed to reproduce the main experimental results (either in the supplemental material or as a URL)? [Yes] See attached zip in supplementary.
  - (b) Did you specify all the training details (e.g., data splits, hyperparameters, how they were chosen)? [Yes] See Appendix.
  - (c) Did you report error bars (e.g., with respect to the random seed after running experiments multiple times)? [Yes] For space we defer these to the appendix.
  - (d) Did you include the total amount of compute and the type of resources used (e.g., type of GPUs, internal cluster, or cloud provider)? [Yes] For space we defer to the appendix.
- 4. If you are using existing assets (e.g., code, data, models) or curating/releasing new assets...
  - (a) If your work uses existing assets, did you cite the creators? [Yes] See Appendix.
  - (b) Did you mention the license of the assets? [Yes] See Appendix.
  - (c) Did you include any new assets either in the supplemental material or as a URL? [N/A] We only use existing assets, which we discuss in the appendix.
  - (d) Did you discuss whether and how consent was obtained from people whose data you're using/curating? [No] We use existing popular robustness benchmarks for all our datasets. While some involve people (CelebA, CivilComments-WILDS, Amazon-WILDS), we were not able to locate information on how this data was collected regarding subject consent. However, we do discuss the licenses and agreements set by the original curators of these popular benchmarks.
  - (e) Did you discuss whether the data you are using/curating contains personally identifiable information or offensive content? [Yes] See Appendix.
- 5. If you used crowdsourcing or conducted research with human subjects...
  - (a) Did you include the full text of instructions given to participants and screenshots, if applicable? [N/A] We do not crowdsource or conduct research with human subjects.
  - (b) Did you describe any potential participant risks, with links to Institutional Review Board (IRB) approvals, if applicable? [N/A] We do not crowdsource or conduct research with human subjects.
  - (c) Did you include the estimated hourly wage paid to participants and the total amount spent on participant compensation? [N/A] We do not crowdsource or conduct research with human subjects.